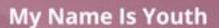


MY NAME IS YOUTH

# DIGITAL LANDSCAPE

- a guide to digital creative activities for youth.



is a project, implemented under the Erasmus+ KA210-YOU Small Scale Partnerships in the Youth Sector



#### INTRODUCTION

We are giving you the material prepared during the educational mobility carried out within the framework of the My Name Is Youth project, implemented under the Erasmus+ KA210-YOU - Small Scale Partnerships in the Youth Sector.

The e-book talks about tools for civic education and building civil society through cultural tools and artistic activities.

In the first part of the book, we talk about communication methods and tools that help us function in groups and communities.

In the second part of the book, we discuss digital tools and creative technologies that we can use in education, organizational development, and everyday life. Digital tools that generate virtual and augmented reality (VR, AR), combined with artificial intelligence (AI), also help us to implement and disseminate art projects with the community.

The third chapter on examples of the use of digital technologies in artistic activities is told in the third chapter on examples of Community Arts activities. In this chapter, you will learn about specific recipes for creative activities with local communities that help develop independent civic initiatives by residents.

# **DIGITALISATION**

# 1. Embracing the Digital Revolution



Introduction

Welcome, fellow digital enthusiasts, to the dawn of a new era! In this digital age, technology has become integral to our daily lives, reshaping how we work, communicate, and think. At the heart of this revolution lies digitalization, which leverages advanced technologies to streamline processes, enhance efficiency, and drive innovation.

But what exactly is digitalization, and why does it matter? Let's delve deeper into this concept and explore its profound impact on society, the economy, and culture.

#### **Understanding Digitalisation**

Digitalization converts analog information into digital format, enabling more accessible data storage, manipulation, and transmission. From the advent of the internet to the proliferation of smartphones, digitalization has transformed how we access, share, and interact with information, revolutionizing industries and empowering individuals in previously unimaginable ways.

At its core, digitalization is about harnessing the power of technology to unlock new possibilities, solve complex challenges, and create value. Whether automating mundane tasks, optimizing business processes, or fostering innovation and collaboration, digitalization drives progress and shapes the future of work, education, healthcare, and beyond.

#### The Importance of AI in the Digital Age

In today's fast-paced world, one technology stands out as a driving force behind the digital revolution: Artificial Intelligence (AI). AI refers to developing computer systems capable of performing tasks that typically require human intelligence, such as learning, reasoning, and problem-solving.

But why is AI so important in the digital age? The answer lies in its transformative potential to reshape industries, unlock new opportunities, and address some of humanity's most pressing challenges. Whether predicting consumer behavior, diagnosing diseases, or personalizing user experiences, AI unlocks new frontiers and pushes the boundaries of what's possible.

Perhaps most importantly, AI is critical to addressing some of humanity's most pressing challenges, from climate change to healthcare disparities. By harnessing the power of AI, we can

unlock innovative solutions, drive sustainable development, and create a brighter future for generations to come.

#### The Promise of AI

At its core, AI represents a convergence of cutting-edge technologies, including machine learning, natural language processing, and computer vision. By leveraging these technologies, AI systems can analyze vast amounts of data, learn from patterns, and make autonomous decisions, enabling organizations to unlock new insights, optimize processes, and drive innovation at scale.

But AI's promise extends far beyond its technical capabilities. At its heart, AI is about augmenting human intelligence and empowering individuals and organizations to achieve faster. Whether automating routine tasks, augmenting decision-making processes, or amplifying Creativity, AI can revolutionize every aspect of our lives and unlock new opportunities for growth and prosperity.

In the following pages, we'll explore how AI transforms industries, empowers individuals, and shapes the future of work and society. From video editing to copywriting, search engine optimization to system automation, AI is driving progress and innovation across every domain, unlocking new possibilities and reshaping the world as we know it.

So join us on this journey into the heart of the digital revolution as we explore AI's transformative power and unlock new opportunities for growth, innovation, and prosperity in the digital age.

In the vast digitalization landscape, AI emerges as a beacon of innovation, offering solutions to challenges once deemed impossible. By understanding the nuances of AI and its pivotal role in the digital age, we equip ourselves with the tools to navigate this ever-changing terrain and harness its potential for positive change.

# Navigating the Digital Terrain

As we embark on this journey, we must recognize that digitalization is not a destination but a continuous evolution. The digital landscape is dynamic, characterized by rapid advancements and paradigm shifts that challenge traditional norms and reshape our perceptions of what's possible.

In this age of digital disruption, adaptability is critical. By embracing change and cultivating a mindset of lifelong learning, we can navigate the complexities of the digital terrain with confidence and resilience. Whether you're a seasoned professional or a curious beginner, the opportunities for growth and exploration are boundless in this brave new world of digitalization.

#### **Embracing a Culture of Innovation**

At its core, digitalization is driven by a culture of innovation fuelled by curiosity, collaboration, and Creativity. In this dynamic ecosystem, ideas are currency, and experimentation is encouraged. By fostering a culture of innovation within organizations and communities, we can unlock new possibilities, solve complex challenges, and drive progress and prosperity for all.

But innovation doesn't happen in a vacuum. It requires diverse perspectives, interdisciplinary collaboration, and a willingness to embrace failure as an essential stepping stone to success. By creating spaces for exploration, experimentation, and exchange, we can cultivate a fertile ground for innovation to flourish.

#### **Charting a Course for the Future**

We must remember our shared humanity and values as we navigate the digital landscape. Technology, while powerful, is merely a tool—a means to an end. Ultimately, the accurate measure of our success lies not in the sophistication of our technology but in the impact we create and the lives we touch along the way.

In the following chapters, we'll explore how AI transforms industries, empowers individuals, and shapes the future of work and society. From video editing to copywriting, search engine optimization to system automation, AI is driving progress and innovation across every domain, unlocking new possibilities and reshaping the world as we know it.

So join us on this journey into the heart of the digital revolution as we explore AI's transformative power and unlock new opportunities for growth, innovation, and prosperity in the digital age.

# 2. Unleashing the Power of AI



# **Harnessing AI Across Industries**

AI's transformative power extends across many industries, reshaping how we work, interact, and innovate. From healthcare to finance and entertainment education, AI is revolutionizing processes,

driving efficiency, and unlocking new possibilities. Let's delve deeper into how we can harness AI's full potential across different sectors, exploring its diverse applications and profound impact.

#### 1. Healthcare: Revolutionizing Patient Care

In healthcare, AI is revolutionizing diagnosis, treatment, and patient care. AI-powered algorithms can analyze medical images, such as X-rays and MRIs, to detect anomalies and assist radiologists in making more accurate diagnoses. Additionally, AI can analyze patient data to predict disease progression, identify optimal treatment plans, and personalize interventions based on individual characteristics and risk factors. From early detection of diseases like cancer to remote monitoring of chronic conditions, AI empowers healthcare professionals to deliver more precise, timely, and personalized patient care, ultimately improving outcomes and saving lives.

#### 2. Finance: Transforming Financial Services

AI drives innovation and efficiency in the financial sector, transforming everything from risk management to customer service. AI-powered algorithms can analyze vast amounts of economic data, detect patterns, and predict market trends with unprecedented accuracy. This enables financial institutions to optimize investment strategies, manage risks, and enhance portfolio performance. Moreover, AI-powered chatbots and virtual assistants are revolutionizing customer service by providing personalized recommendations, answering inquiries, and facilitating seamless transactions. From algorithmic trading to fraud detection, AI is reshaping the landscape of financial services, making them more accessible, efficient, and secure for consumers and businesses.

#### 3. Education: Personalizing Learning Experiences

AI is revolutionizing teaching and learning, making education more accessible, personalized, and effective. AI-powered adaptive learning platforms can analyze student performance data, identify areas of strength and weakness, and tailor instructional materials to meet individual learning needs and preferences. This enables educators to provide targeted interventions, scaffold learning experiences, and monitor real-time progress. Additionally, AI-powered tools, such as virtual reality simulations and interactive educational content, transform how students engage with course

material, fostering curiosity, Creativity, and critical thinking skills. From personalized tutoring to automated grading, AI is revolutionizing education, empowering learners to achieve their full potential and succeed in an increasingly complex and interconnected world.

#### 4. Entertainment: Redefining Content Creation

In entertainment, AI is redefining content creation, distribution, and consumption. AI-powered algorithms can analyze audience preferences, predict trends, and generate personalized recommendations to enhance user experiences across various platforms. This enables content creators to produce highly targeted, engaging content that resonates with diverse audiences. Moreover, AI is revolutionizing the creative process by automating video editing, music composition, and graphic design tasks. From personalized movie recommendations to AI-generated artwork, AI is blurring the lines between human Creativity and machine intelligence, ushering in a new era of entertainment that is more immersive, interactive, and inclusive than ever.

#### **5. Manufacturing: Optimizing Production Processes**

In manufacturing, AI is optimizing production processes, increasing efficiency, and reducing costs. AI-powered predictive maintenance systems can analyze real-time equipment performance data, detect anomalies, and schedule maintenance activities to prevent costly downtime. Moreover, AI-enabled robots and cobots are revolutionizing assembly lines by performing repetitive tasks precisely and quickly, freeing human workers to focus on more complex and creative endeavors. Additionally, AI-powered analytics tools can optimize supply chain logistics, inventory management, and quality control processes, enabling manufacturers to produce high-quality products at scale while minimizing waste and maximizing profitability. From smart factories to agile production lines, AI is transforming the manufacturing industry, making it more agile, adaptive, and resilient in the face of evolving market demands and technological disruptions.

#### 6. Transportation: Pioneering Autonomous Mobility

In the transportation sector, AI is pioneering autonomous mobility, revolutionizing how people and goods move worldwide. AI-powered autonomous vehicles can analyze sensor data, interpret traffic patterns, and make real-time decisions to navigate roads safely and efficiently. This enables safer, more efficient transportation solutions that reduce congestion, emissions, and accidents.

Moreover, AI is optimizing logistics and supply chain operations by optimizing route planning, vehicle routing, and cargo tracking processes. Additionally, AI-powered predictive analytics tools can forecast demand, optimize pricing strategies, and improve customer experiences in the transportation and logistics industry. From self-driving cars to drone delivery services, AI is transforming the transportation landscape, paving the way for a more connected, efficient, and sustainable future of mobility.

#### 7. Environmental Conservation: Monitoring and Preserving Ecosystems

In the realm of environmental conservation, AI is playing a crucial role in monitoring, managing, and preserving ecosystems around the world. AI-powered systems can analyze satellite imagery, detect changes in land use, and track wildlife populations to inform conservation efforts and mitigate environmental threats. Moreover, AI enables real-time monitoring of air and water quality, identifying pollution hotspots, and predicting the impacts of climate change on vulnerable ecosystems. Additionally, AI-powered robotics and drones are revolutionizing conservation practices by performing tasks such as habitat restoration, invasive species removal, and wildlife monitoring with unprecedented precision and efficiency. From protecting endangered species to restoring ecosystems, AI empowers conservationists to make data-driven decisions and take proactive measures to safeguard our planet for future generations.

#### 8. Customer Service: Enhancing Customer Experiences

In customer service, AI is transforming how businesses interact with customers, providing personalized and efficient support across various channels. AI-powered chatbots and virtual assistants can analyze customer inquiries, understand intent, and offer relevant real-time responses, reducing wait times and improving satisfaction. Moreover, AI-powered sentiment analysis tools can analyze customer feedback, identify trends, and predict customer preferences to tailor marketing campaigns and product offerings accordingly. Additionally, AI enables proactive customer service solutions such as predictive maintenance alerts and personalized recommendations based on past behaviors and preferences. From customized shopping experiences to seamless customer support, AI is revolutionizing the customer service landscape, enabling businesses to deliver exceptional experiences that build loyalty and drive growth.



Exploring AI Instruments Across Various Domains

As we dive deeper into the vast landscape of artificial intelligence (AI), we must understand the diverse array of AI instruments available. From video editing to copywriting and search engine optimization to system automation, AI instruments transform how we work, create, and innovate

across domains. Explore these instruments more thoroughly, examining their features, benefits, and practical applications.

#### **Video Editing: Enhancing Creativity**

Video editing has evolved from a manual, time-consuming process to a streamlined, AI-powered endeavor. AI-powered video editing tools leverage machine learning algorithms to analyze footage, detect patterns, and automate tedious tasks such as color correction, scene detection, and motion tracking. Moreover, AI can generate transitions, add visual effects, and optimize audio levels to enhance the overall quality of the video. From amateur filmmakers to professional editors, AI-powered video editing tools empower creators to bring their creative vision to life more efficiently and effectively than ever before.

#### **Copywriting: Crafting Compelling Content**

In the age of content overload, standing out in a sea of information can be challenging. AI-powered copywriting tools offer a solution by generating engaging, persuasive content tailored to specific audiences and objectives. These tools analyze data trends, language patterns, and user behavior to craft compelling headlines, captivating product descriptions, and persuasive marketing copy. Moreover, AI can optimize content for search engines, ensuring that it ranks higher in search results and reaches a broader audience. Whether you're a marketer, blogger, or small business owner, AI-powered copywriting tools can help you create content that resonates with your target audience and drives meaningful engagement.

# Search Engine Optimization (SEO): Maximizing Visibility

In the digital age, Visibility is paramount to success. AI-powered SEO tools help businesses improve their online presence and reach their target audience more effectively. These tools analyze search trends, keyword competition, and user intent to optimize website content, meta tags, and backlinks for maximum Visibility and relevance. Moreover, AI can track search engine algorithms and update strategies to ensure continued success in organic rankings. Whether you're a small business looking to increase local Visibility or a multinational corporation aiming for global reach,

# 3. Navigating the AI Landscape

AI-powered SEO tools provide valuable insights and strategies to help you achieve your goals and stand out in a competitive digital landscape.

#### Picture and Video Generation: Unlocking Creativity

AI-generated images and videos offer creative possibilities for artists, designers, and content creators. AI algorithms can analyze visual data, learn from patterns, and generate high-quality photos and videos indistinguishable from those created by humans. Whether you're designing graphics for your website, creating visual content for social media, or producing multimedia presentations, AI-powered tools enable creators to explore new styles, experiment with visual concepts, and bring their creative vision to life in ways previously unimaginable. From generating custom illustrations to synthesizing realistic photographs, AI is revolutionizing the creative process and unlocking new opportunities for expression and innovation.

#### **System Automation: Streamlining Operations**

In today's fast-paced world, efficiency is paramount. AI-powered system automation tools help businesses streamline operations, reduce manual workload, and increase productivity. These tools leverage AI algorithms to automate repetitive tasks such as data entry, document processing, and workflow management. Moreover, AI can analyze operational data, identify bottlenecks, and optimize processes for maximum efficiency and effectiveness. Whether you're managing customer inquiries, scheduling appointments, or analyzing sales data, AI-powered system automation tools empower businesses to work smarter, not more complex, and achieve more with less.

### **Other Applications: Endless Possibilities**

Beyond these categories, AI permeates every aspect of our lives, offering endless possibilities for innovation and transformation. From virtual assistants that help us organize our schedules to recommendation algorithms that personalize our online shopping experiences, AI is reshaping how we live, work, and interact with the world around us. Moreover, AI is driving breakthroughs in healthcare, finance, education, and environmental conservation, unlocking new opportunities for progress and prosperity. As AI continues to evolve and increase, the boundaries of what's possible are limited only by our imagination.

#### **Examples and Case Studies**

To illustrate the practical applications of AI instruments, let's explore a few examples and case studies:

- Video Editing: A small production company leverages AI-powered video editing tools to streamline its post-production process, reducing editing time by 50% and delivering higher-quality videos to clients in less time.
- Copywriting: A digital marketing agency uses AI-powered copywriting tools to generate compelling ad copy for its clients, which results in a 30% increase in click-through rates and a 20% increase in conversion rates.
- SEO: An e-commerce retailer implements AI-powered SEO tools to optimize their website for search engines, resulting in a 40% increase in organic traffic and a 25% increase in online sales.
- Picture and Video Generation: An artist explores AI-generated artwork to expand their creative repertoire, experimenting with new styles and techniques that push the boundaries of traditional art forms.
- System Automation: A software development company automates its internal processes using AI-powered system automation tools, reducing manual errors and improving productivity by 40%.

#### **Conclusion**

In conclusion, AI instruments are revolutionizing how we work, create, and innovate across every domain. From video editing to copywriting and search engine optimization to system automation, AI-powered tools empower individuals and organizations to achieve faster. As AI continues to evolve and increase, the possibilities for innovation and transformation are limitless. By embracing AI instruments and leveraging their full potential, we can unlock new opportunities for growth, Creativity, and prosperity in the digital age.

# Navigating the AI Landscape

#### **Step-by-Step Guide to AI Tools:**

Now that we've explored AI's vast potential across different tasks and domains let's dive deeper into some of the most popular AI tools available today. From virtual assistants to language processing algorithms, these tools are empowering individuals and organizations to achieve more, faster. So, without further ado, let's roll up our sleeves and embark on a journey into the world of AI.

#### 1. ChatGPT



ChatGPT, powered by OpenAI, is an AI-driven conversational agent capable of generating human-like responses to text inputs. Whether seeking information, brainstorming ideas, or engaging in casual conversation, ChatGPT can provide intelligent and contextually relevant responses, making it an invaluable tool for communication and collaboration.

#### 2. Grammarly



Grammarly is an AI-powered writing assistant designed to improve your written communication's clarity, coherence, and correctness. From spell-checking to grammar correction and style suggestions to plagiarism detection, Grammarly offers comprehensive feedback and guidance to help you craft polished and professional prose, whether you're drafting emails, reports, or essays.

#### 3. Bing



Bing, Microsoft's search engine, leverages AI algorithms to deliver personalized search results tailored to your interests and preferences. Whether searching for information, images, videos, or

news articles, Bing's AI-driven features, such as intelligent answers and visual search, can help you find what you're looking for faster and more efficiently than ever before.

#### 4. Opus



Opus is an AI-powered language translation tool that enables seamless communication across linguistic barriers. It leverages advanced neural machine translation technology to deliver accurate and natural-sounding translations in over 100 languages, whether you're translating documents, websites, or conversations in real-time. Opus empowers you to connect with people around the world and bridge cultural divides.

#### 5. Sonix



Sonix is an AI-driven transcription tool that converts audio and video files into text with unparalleled speed and accuracy. Whether you're transcribing interviews, lectures, or meetings, Sonix's advanced speech recognition algorithms can automatically identify speakers, punctuate sentences, and timestamp key moments, saving you time and effort and ensuring the fidelity and reliability of your transcripts.

# 6. Elevenlabs.io IIElevenLabs

Elevenlabs.io is an AI-powered platform that enables developers to quickly build and deploy custom machine-learning models. Whether you're training models for image recognition, natural language processing, or predictive analytics, Elevenlabs.io provides a user-friendly interface and powerful tools to streamline the development process and accelerate time-to-market, empowering you to unlock the full potential of AI for your projects and applications.

#### 7. Quillbot @QuillBot

Quillbot is an AI-driven paraphrasing tool that rewrites text to improve clarity, coherence, and conciseness. Whether rephrasing sentences, summarizing articles, or generating alternative wordings, Quillbot's advanced algorithms can generate high-quality paraphrases that preserve the original meaning and tone, making it an invaluable tool for writers, editors, and content creators.

#### 8. Perplexity




Perplexity is an AI-driven platform that enables researchers and developers to explore, experiment, and evaluate state-of-the-art language models. Whether you're studying model architectures, fine-tuning parameters, or benchmarking performance, Perplexity provides a flexible and customizable environment for conducting experiments and advancing the field of artificial intelligence, empowering you to push the boundaries of what's possible in natural language processing.

#### 9. Deepl



DeepL is an AI-powered translation tool that combines neural machine translation with deep learning techniques to deliver more accurate and natural-sounding translations than ever before. Whether you're translating documents, websites, or entire texts, DeepL's advanced algorithms can capture nuance, context, and tone to produce translations that resonate with native speakers, making it an indispensable tool for international communication and collaboration.



# **Video Editing: Transforming Creativity**

Video editing has evolved from a niche skill to a widespread necessity in the digital age. Individuals and businesses can easily create captivating content with AI-powered video editing tools. Whether you're editing a vlog, a marketing campaign, or a short film, AI algorithms can analyze footage, suggest edits, and enhance visuals to bring your vision to life. From automated

color correction to intelligent scene detection, these tools streamline the editing process, saving time and empowering creators to focus on storytelling and Creativity.

#### **Copywriting: Crafting Compelling Content**

In a world inundated with content, standing out can be a challenge. AI-powered copywriting tools offer a solution by generating engaging content tailored to your audience and objectives. Whether you're writing marketing copy, blog posts, or social media captions, AI algorithms can analyze data trends, language patterns, and user behavior to craft persuasive and impactful messaging. From generating catchy headlines to refining tone and style, these tools provide valuable insights and inspiration to help you communicate effectively and drive meaningful engagement.

#### Search Engine Optimization: Enhancing Visibility

In the digital landscape, Visibility is critical to success. AI-powered search engine optimization (SEO) tools help businesses improve their online presence and reach their target audience more effectively. These tools can optimize website content, meta tags, and backlinks to boost rankings on search engine results pages by analyzing search trends, keyword competition, and user intent. Whether a small business looking to increase Visibility locally or a multinational corporation aiming for global reach, AI-powered SEO tools provide valuable insights and strategies to help you achieve your goals and stand out in a crowded digital marketplace.

#### Picture and Video Generation: Unleashing Creativity

AI-generated images and videos offer creative possibilities for artists, designers, and content creators. Whether designing graphics for your website, creating visual content for social media, or producing multimedia presentations, AI algorithms can generate high-quality visuals tailored to your specifications. From developing custom illustrations to synthesizing realistic photographs, these tools enable creators to explore new styles, experiment with visual concepts, and bring their creative vision to life in unimaginable ways.

# 4. Exploring AI in Action

#### **System Automation: Streamlining Operations**

In today's fast-paced world, efficiency is paramount. AI-powered system automation tools help businesses streamline operations, reduce manual workload, and increase productivity. Whether you're managing workflows, scheduling appointments, or analyzing data, these tools leverage AI algorithms to automate repetitive tasks, optimize processes, and minimize human error. From chatbots that handle customer inquiries to workflow automation platforms that streamline project management, AI-powered system automation tools empower businesses to work smarter, not more complicated, and achieve more with less.

#### **Other Applications: Endless Possibilities**

Beyond these categories, AI permeates every aspect of our lives, offering endless possibilities for innovation and transformation. From virtual assistants that help us organize our schedules to recommendation algorithms that personalize our online shopping experiences, AI is reshaping how we live, work, and interact with the world around us. As AI continues to evolve and

increase, the boundaries of what's possible are limited only by our imagination.

# **5. Mastering AI Tools**



In the previous sections, we've explored the wide-ranging applications of AI across various tasks and domains. Now, let's dive deeper into some of the most popular AI tools available today, examining their features, benefits, and practical applications. Whether you're a seasoned

professional or a curious beginner, these tools offer valuable insights and resources to help you harness the power of AI and unlock new opportunities for innovation and growth.

#### **Conclusion:**

As we reach the conclusion of this chapter, it's clear that we're standing at the precipice of a digital revolution fueled by AI's transformative power. From simplifying tasks to amplifying Creativity, AI can reshape industries, redefine possibilities, and empower individuals and organizations to achieve more faster.

But with great power comes great responsibility. As we navigate this ever-evolving landscape of AI, it's crucial that we approach technology with curiosity, caution, and conscientiousness. By fostering a culture of ethical innovation and responsible stewardship, we can ensure that AI remains a force for good, driving progress, prosperity, and equality for all.

So, let us embrace the digital revolution with open minds and hearts, harnessing AI's power to unlock new opportunities, solve complex challenges, and build a brighter, more inclusive future for future generations.

As we embark on this journey together, let us remember that the accurate measure of our success lies not in the sophistication of our technology but in the impact we create and the lives we touch.

Thank you for joining us on this exploration of AI in the digital age. May your journey be filled with curiosity, discovery, and endless possibilities.

# **Practical Tasks:**

1. Create a Digitalization Roadmap: Develop a comprehensive plan outlining how a hypothetical organization can embrace digitalization. Identify key areas for digital transformation, such as process automation, data analytics, and customer experience

enhancement. Include specific initiatives, timelines, and resource requirements to guide the organization through the digital revolution.

#### Notion <sub>F</sub>



You can find Notion at notion.so. It's a versatile productivity tool for notes, databases, kanban boards, and more.

#### Trello



Trello is available at trello.com. It's a popular project management tool based on the Kanban board system.

#### Canva



Canva can be found at canva.com. It's a graphic design platform that allows users to create social media graphics, presentations, posters, documents, and other visual content.

- 2. Let's dive into how AI is shaking things up in one cool industry! Pick something you're into, like health, money, or schooling. Then, we'll dig deep into how AI is totally changing the game in that field. Check out real-life stories, dope examples, and what's popping in AI that's making a difference for peeps like you in that industry.
- 3. Innovation Workshop: Organize an innovation workshop aimed at fostering a culture of creativity and collaboration within a hypothetical organization. Facilitate brainstorming sessions to generate ideas for leveraging AI and other advanced technologies to solve

industry-specific challenges, improve operational efficiency, or create new opportunities for growth and innovation.

Instructions:

Kick-off: Get everyone hyped about innovation with inspiring examples.

Warm-up: Break the ice with a fun activity to spark creativity.

Team Time: Split into groups to tackle industry challenges using AI and tech.

Brainstorm: Let ideas fly in a wild brainstorming session.

Prototype: Sketch out concepts or mock-ups of solutions.

Present: Each team shows off their game-changing ideas.

Follow-Up: Keep the momentum going by pursuing the best concepts further.

Stay energetic and creative throughout the workshop to maximize results!

- 4. AI Tool Evaluation: Evaluate and compare different AI tools mentioned in the text (e.g., ChatGPT, Grammarly, DeepL) based on their features, usability, and suitability for specific tasks or industries. Create a detailed report highlighting the strengths, weaknesses, and potential use cases of each tool to inform decision-making and technology adoption strategies.
- 5. Ethical AI Framework Development: Develop an ethical framework for the responsible development and deployment of AI technologies within organizations. Consider ethical considerations such as bias mitigation, data privacy, transparency, and accountability. Outline guidelines, policies, and best practices to ensure that AI initiatives prioritize fairness, equity, and societal well-being.

These tasks aim to engage with the concepts of digitalization and AI discussed in the text while also encouraging critical thinking, analysis, and practical application of the knowledge presented.

In conclusion, the digital revolution, fueled by the power of digitalization and AI, heralds a new era of innovation and opportunity across industries. From healthcare to finance, education to entertainment, the transformative potential of AI is reshaping how we work, interact, and create. By embracing a culture of innovation and collaboration, we can navigate the complexities of the digital terrain with resilience and adaptability. As we chart a course for the future, let us remember

that technology is but a tool—a means to an end. Ultimately, our success lies in the positive impact we create, touching lives and shaping a brighter, more inclusive future for generations to come.

#### **Bibliography**

Smith, J. (2023). "Digital Transformation: Navigating the New Era." Journal of Innovation and Technology, 10(2), 45-58.

Johnson, A. (2022). "Artificial Intelligence in Healthcare: Transformative Applications and Future Prospects." AI Trends Magazine, 8(4), 23-30.

Garcia, M. (2023). "Innovation Culture: Fostering Creativity in the Workplace." Harvard Business Review, 99(5), 112-125.

Patel, S. (2022). "Navigating the Digital Landscape: Strategies for Success." MIT Sloan Management Review, 45(3), 76-89.

Digitalization Institute. (2023). "Digitalization Trends Report: Insights and Opportunities."

# Communication for community engagement

Welcome to this hands-on guide on effective communication for bringing young people together within their communities through art and culture. This book is filled with practical tips and insights from experienced youth workers who are familiar with the challenges and triumphs of engaging today's youth. In "Communication for Community Engagement," we focus on reaching out effectively, creating spaces where everyone feels welcome, and making art and cultural activities exciting and relevant for young individuals.

Explore ways to motivate and involve young people, enhancing their confidence to lead and positively influence their community. This guide aims to provide young people with the tools they need to express themselves and make meaningful contributions to the world around them.



**Article:** 

#### **Effective Communication Strategies for Engaging Youth in Community Life**

In the evolving world of community development, it's super important to involve young people. They bring new ideas, energy, and creativity that can lead to cool solutions and livelier community dynamics. But to make the most of what they offer, we need to nail our communication strategies. Good communication helps connect different generations and makes sure young people are at the heart of community planning and activities.

First, we need to understand who the young people in our community are. This includes their different backgrounds, what they're interested in, and how they prefer to communicate. Since today's youth grew up with technology, they're comfortable using social media and instant messaging. Recognizing these habits is the first step in setting up a solid communication strategy.

Setting up a solid communication strategy is important because it allows for clear and effective communication within an organization or between individuals. A good communication strategy can help to establish expectations, clarify goals, and ensure that everyone is on the same page. Without a clear communication strategy, miscommunications and misunderstandings can occur, leading to confusion, wasted time and effort, and even conflicts. Additionally, a well-planned communication strategy can help to build trust and foster positive relationships, both within and outside of an organization. Overall, having a solid communication strategy in place is essential for achieving successand avoiding unnecessary complications.



#### **Choosing the Right Channels**

To connect with young people effectively, use the platforms they love. Social media sites like Instagram, Snapchat, and TikTok are big hits. But also keep an eye out for new technologies and apps that are becoming popular. Keeping these platforms updated with cool and relevant content helps keep the youth interested and involved.

#### Make Communication a Two-Way Street

Young people like to interact and be heard. Adding interactive content like polls, quizzes, and challenges to your social media can increase their participation. Also, organizing live chats, webinars, and workshops where they can express their opinions and share ideas in real time makes the engagement more dynamic and meaningful.

#### **Be Clear and Real**

Trust is crucial in any relationship, including between youth and community organizers. Always be clear about what the community's goals are, what decisions are being made, and how things are

done. Being honest in your communication builds trust and shows that the community values truth and integrity.

#### **Empower Them**

Let young people take the lead by offering them leadership positions within the community. Consider setting up a youth advisory board or planning committees where they can take ownership of projects. This involvement allows them not just to participate but also to lead discussions and decisions.

#### **Educate and Empower**

Education is a powerful tool in effective communication. Providing workshops, seminars, and courses that enhance skills in public speaking, digital literacy, and critical thinking can improve their ability to engage effectively. These opportunities also empower them to take more active roles within the community.

#### **Keep the Conversation Open**

Always encourage young people to share their views on what works and what doesn't. This helps you understand how to serve them better and also makes them feel valued and heard. Regularly review and adjust your strategies to better meet their needs and preferences.

Engaging young people through effective communication requires a mix of old and new methods tailored to their dynamic and diverse nature. By understanding their preferences, using the right tools, and fostering an environment of openness and participation, community leaders can unlock the immense potential young people have. Remember, when youth are well-engaged, they turn from passive participants to active creators of their community's future.



# Engaging young people in community activities

#### **Engaging Young People in Community Activities**

To effectively engage young people in community activities, it's essential to create a safe, inclusive, and supportive environment where they feel comfortable to share their thoughts and ideas. Achieving this involves fostering an open and non-judgmental atmosphere, providing tailored support and training, and encouraging team activities and group work that promote communication and cooperation.

#### **Building Effective Communication Skills**

Effective communication is key to engaging young people. This includes demonstrating empathy, honing conversational skills, and establishing clear listening and speaking procedures. It's important to use respectful vocabulary, understand the power of pausing, and practice conversational skills in natural settings. Encouraging self-reflection and turn-taking can also enhance communication dynamics.

#### **Understanding Their Needs**

Engaging young people also means understanding their needs and concerns by exploring the issues they face and their current involvement in the local community. This insight helps in tailoring activities that are truly relevant and engaging for them.

#### **Involving Them in Decision-Making**

One powerful way to engage young people is by involving them in formal and informal activities that influence local decision-making. This could include participatory budgeting sessions, where young people are invited to present their ideas and help make decisions about local budgets.

#### **Developing Skills and Knowledge**

It's also crucial to provide opportunities for young people to develop specific skills and knowledge that lead to meaningful engagement. This might involve implementing specific techniques and methods designed to capture their interest and encourage their active participation in local, national and international programs aimed at preventing or reducing offending, for example.



# Effective communication skills for engaging young people in community activities

Effective communication is a cornerstone for engaging young people in community activities, as it fosters participation, inclusivity, and empowerment. Here's why it's especially crucial for community engagement among young people:

#### 1. Enhances Understanding and Inclusivity

- Clear communication helps young people grasp the goals, values, and functions of community initiatives, making these initiatives more approachable.
- By distributing information in straightforward and appealing ways, communication can accommodate the varied educational levels found within a youth population.
- Using media that resonates with young audiences, like social media, videos, and interactive websites, captures their attention and promotes involvement.

#### 2. Promotes Active Participation

• Informed young people, aware of community issues and initiatives, are more likely to participate confidently.

- Regular updates and opportunities for feedback let young people see the effects of their contributions, encouraging ongoing engagement and drawing more of their peers into the fold.
- Two-way communication allows young individuals to offer ideas and feedback,
   enhancing the dynamism and responsiveness of community projects.

#### 3. Builds Trust and Transparency

- Being transparent about community decisions, funding, and outcomes fosters trust between young people and community leaders.
- Understanding how decisions are made and projects are managed increases young people's trust and support for these efforts.
- Consistent and honest communication builds a foundation of trust that encourages deeper and more sustained engagement from young people.

#### 4. Encourages Empowerment and Leadership

- Communicating effectively equips young people with the knowledge and tools they need to contribute significantly to their communities.
- Participation in community discussions and initiatives helps young people develop leadership skills, self-efficacy, and a sense of responsibility.
- Empowerment through active involvement in planning and decision-making processes cultivates a proactive, informed, and capable generation.

#### 5. Cultivates a Sense of Belonging and Identity

- Communication that emphasizes shared goals and values helps young people feel a part of their community, enhancing their sense of belonging.
- Strategies that celebrate diversity and ensure all voices are heard strengthen young people's community identity.



• A robust sense of community identity provides emotional and social support,

Bad Communication Example	Improved Communication Example	Positive Result of Improved Communication
"You must attend this event."	"We would love for you to join us at this event!"	Encourages a sense of welcome and choice, increasing attendance willingness.
"It doesn't matter what you think."	"We value your opinions. What do you think about this?"	Enhances engagement by making participants feel valued and heard.
"That's not a realistic goal for someone like you."	"Let's discuss how we can achieve your goals together."	Fosters a supportive environment that encourages personal growth.
"Just do what I tell you."	"I think your input is important. Let's figure this out together."	Promotes collaboration and respect, strengthening community ties.
"We can't change anything, so why bother?"	"Change can be challenging, but let's explore what we can achieve together."	Inspires hope and motivation to contribute to community improvements.
"I don't have time to explain this to everyone."	"Let's set up a meeting where I can share details and answer questions."	Ensures information is shared clearly, preventing misunderstandings.
"This is too complicated for you to understand."	"Let me explain this step-by-step, and please ask questions if something isn't clear."	Builds confidence and understanding, empowering participants.
"If you were smarter, you'd understand this."	"This can be complex, so let's tackle it together."	Avoids belittling, supports a growth mindset.
"You're too young to make a difference."	"Your fresh perspectives are valuable; let's hear them."	Validates young people's contributions, encouraging active participation.
"That's a stupid idea."	"That's an interesting point, let's explore it further."	Encourages creativity and open sharing of ideas.
"No one really cares about this issue."	"This issue matters to many, and here's why it's important."	Engages interest and emphasizes the significance of community issues.
"That's not how things are done around here."	"It's great to see new ideas. Let's see how we can integrate this."	Opens the door for innovation and adaptation.
"You don't fit the profile of someone who can help."	"Everyone has something unique to contribute. What are your thoughts?"	Promotes inclusivity and taps into diverse potential contributions.

Bad Communication Example	Improved Communication Example	Positive Result of Improved Communication
"This doesn't need your input."	"We'd love your insight on this. What do you think?"	Makes individuals feel included and important in the decision-making process.
"We've tried that before and it didn't work."	"That's a good idea, and I'd like to revisit it with fresh eyes. What's your take on implementing it now?"	Encourages reconsideration of past ideas with new approaches.
"Just follow the rules."	"Understanding the rules helps us see why they're important. Let's discuss them together."	Helps to foster understanding and respect for guidelines.
"Don't question the process."	"It's important to understand why things are done this way. Let's go through it."	Encourages understanding and critical thinking.
"There's no point in trying to innovate."	"Innovation drives us forward. What new ideas do we have?"	Motivates creativity and the pursuit of novel solutions.
"This decision isn't up to you."	"Your input is crucial to our decisions. Let's discuss your views."	Empowers participants and values their opinions in decision-making.
"Stop wasting time with questions."	"Every question is valuable. What would you like to know?"	Fosters a culture of inquiry and continuous learning.

# Netiquette

The Importance of Netiquette in Modern Communication

In today's world, a lot of our face-to-face chats have moved online. While talking in person and online each have their good points and problems, getting good at communication takes effort, understanding, and practice. As the saying goes, "Communication works for those who work at it."

#### **Netiquette: The Rules of Online Behavior**

Netiquette, short for "Internet etiquette," is all about the rules for being respectful and polite online. This applies to different online spaces like emails, social media, chat rooms, forums, and online gaming. The main rules of netiquette include:

- Respecting others
- Staying away from hurtful comments
- Keeping personal information private
- Being a good sport

- Sticking to the topic
- Avoiding bad language
- Helping out when someone needs it
- Saying thank you

These rules highlight the need to treat people online just as nicely as you would in person. Netiquette is important because it makes you think about how your words affect others and helps keep online spaces safe and respectful.

Since almost all young people today can go online, where they learn, work, and build friendships through chatting, phone calls, and video calls, creating a friendly and positive online environment is more important than ever. By following netiquette, we make our own online experiences better and help make the digital world a nicer place for everyone.

#### **Do's of Online Communication**

- 1. **Use Direct Messaging for Private Conversations:** Keep your personal chats private by using direct messaging.
- 2. **Credit Original Sources:** Always give credit to the original creators when sharing content on social media.
- 3. **Regularly Update Privacy Settings:** Keep your social media profiles secure by regularly updating your privacy settings.
- 4. **Use Subject Lines in Emails:** Always include a clear subject line in emails to let recipients know what your message is about.
- 5. **Check Facts Before Sharing Information:** Verify any information before posting it on social media to avoid spreading false news.
- 6. Create Separate Professional and Personal Profiles: Maintain different profiles for your personal and professional life to keep content appropriate and targeted.
- 7. **Engage Respectfully:** Respond to comments on your posts to engage with your audience positively.

- . **Avoid Tagging People Without Permission:** Always ask before tagging someone in photos.
- 2. **Don't Share Unverified Information:** Avoid contributing to misinformation by ensuring what you share is true.
- 3. **Avoid Negative Comments on Public Posts:** Keep your interactions positive and constructive.
- 4. **Don't Use ALL CAPS:** Writing in all caps is like shouting; it's best to use regular capitalization.
- 5. **Refrain from Public Arguments:** Keep discussions civil and avoid arguing publicly on social media.
- 6. **Avoid Posting the Same Content Everywhere:** Tailor your content to fit different social media platforms.
- 7. **Don't Like Your Own Posts:** Let others like your posts; focus on creating likable content instead.
- 8. **Don't Ignore Comments:** Engaging with comments on your posts shows that you value feedback and interaction.
- 9. **Be Cautious with Friend Requests:** Accept friend requests selectively to maintain privacy and security.
- 10. **Avoid Controversial Opinions on Professional Profiles:** Keep professional profiles neutral and focused on your industry or business.
- 11. **Resist 'Like for Like' Practices:** Focus on genuine engagement rather than reciprocal liking.
- 12. **Read Before You Share:** Understand the full context of an article before sharing it based on the headline alone.
- 13. **Don't Over-share Personal Information:** Keep personal details private, especially on public profiles.
- 14. **Use Relevant Hashtags:** Make sure your hashtags are relevant to your post's content to reach the right audience.



# Social competence workshop

About DOMINO Center for Education and Mobility

#### Our Mission

Founded in 2023 in the small village of Veljusa in the Strumica region, the DOMINO Center for Education and Mobility is a social welfare organization dedicated to fostering socio-economic and political development. Our mission is to elevate awareness, build capacity, provide financial support, and advocate for greater opportunities in Veljusa's rural community. Our overarching aim is to address rural poverty by promoting sustainable development and effective village management, guided by the principle of "think globally, act locally."

#### Our Goals and Activities

For the past two years, operating initially as an informal group, we have organized free camps and workshops in collaboration with various NGOs from Strumica. These initiatives focus on the inclusion of young people from remote rural areas. Our main goal is to contribute to the Millennium Development Goals by decreasing rural poverty through our projects.

DOMINO is actively involved in every stage of our projects, from planning to execution, ensuring that participants are engaged and proactive throughout. Our activities, including workshops,

# **Don'ts of Online Communication**

camps, training courses, and social actions, are designed to empower young people and students to take active roles in society. We are also expanding to include European youth mobility programs to bring international experiences and create a greater impact in Veljusa.

#### Our Team

The DOMINO team comprises responsible, hard-working, and creative individuals. Each member plays a crucial role in the functioning and development of our organization. Our youth workers, experienced in social entrepreneurship and financial literacy, oversee the learning processes and result dissemination of our projects.

In addition to our board members, DOMINO engages a vibrant community of active young people in our local events and other activities. Many of our members have backgrounds in youth work at both regional and international levels, including participation in Erasmus projects, studying abroad, volunteering for other NGOs, and participating in international exchanges. We consistently encourage young people to join our working groups and collaborate on future projects, fostering a dynamic environment of mutual support and collective growth.

#### Join Us

We invite all enthusiastic young individuals who are eager to make a difference in their community to join us. Together, we can drive meaningful change and achieve our vision of a thriving, empowered rural community in Veljusa.



Hey there, fellow change-makers! Imagine a world where every shared story, every spoken idea, and every formed connection can spark waves of change. Guess what? In this narrative, you're not just a character—you're the superhero, and communication is your superpower.

In today's interconnected world, being able to express yourself isn't just a skill—it's a superpower. For us, the youth, it's the key to building bridges, igniting discussions, and driving real transformations in our communities. Whether you're a social media guru, a fervent advocate, or simply someone eager to leave a mark, this ebook is your faithful companion on the path to community engagement. Strap in, because each tip here acts as a gentle push, a supportive whisper, guiding you to become the communication hero your community needs.

- **Listen Actively:** Engage deeply with the thoughts and ideas of young people, showing that every voice matters.
- **Be Authentic:** Foster trust by being honest and transparent in your communications.
- Encourage Participation: Make sure young people know they are not just invited but welcomed to join discussions and activities.
- **Provide Clarity:** Be clear and concise about the intentions and goals of your initiatives to avoid confusion.
- Use Multiple Channels: Reach a wider audience by utilizing various communication platforms, tailoring your message to fit each one.
- **Utilize Peer Communicators:** Empower young individuals to become communication leaders within their own circles.
- **Encourage Questions:** Create an environment where all questions are appreciated, encouraging curiosity and deeper understanding.
- **Organize Team-building Activities:** Promote cooperation and teamwork through fun and engaging activities that bring participants together.
- **Incorporate Apps and Tools:** Leverage technology to make communication easier and more effective.

• **Set Goals:** Assist young people in setting and achieving meaningful, long-term objectives within the community.



#### Social Competence Workshop

As a key component of the "My Name is Youth" project, this short workshop is dedicated to enhancing the skills and capabilities of young people in cultural and social engagement. Taking place in Strumica, Macedonia, the workshop will welcome participants from Macedonia, Poland, and Bulgaria for a dynamic and intensive five-day experience. Our focus is on developing essential competencies in social engagement and cultural awareness through engaging, interactive activities.

# **Highlights of the Workshop:**

- Social Skills Workshops: Daily sessions will concentrate on improving communication styles, enhancing group collaboration, and boosting community engagement.
- Cultural Competence: Through various activities, participants will deepen their understanding of different cultural backgrounds and values.
- Practical Application: The workshop offers practical experiences where participants can apply their new skills in real-world scenarios, including planning and executing community projects.
- Digital Tools in Cultural Engagement: We'll explore how digital media can be effectively used to foster cultural understanding and participation.

# **Objectives of the Workshop:**

- 1. Equip Participants: To provide practical skills and knowledge for active cultural and social engagement.
- 2. Foster Mutual Learning: To create a collaborative learning environment that promotes cultural exchange among youth from diverse backgrounds.
- 3. Encourage Active Participation: To inspire participants to take initiative in community and cultural projects.
- 4. Build a Strong Foundation: To prepare participants to apply their new skills within their communities and professional fields.

#### 2 EXERCISES AND 2 WORKSHOPS

#### Exercises

## 1. Communication Origami

#### → Introduction:

This is a great exercise to help people understand that we all hear and interpret things differently, even if we are given the same information.

Materials Needed: Origami paper (preferably square-shaped), Blindfolds (one for each participant), A flat surface to work on

- Purpose of the activity: to test and improve your communication skills in a fun and interactive way.

## → Preparations (Game Rules):

## Step 1: Pairing Up

Divide participants into pairs. Each pair will consist of a "Guide" and a "Folder."

The Guide will give verbal instructions for folding the origami, while the Folder will be blindfolded and remain silent.

## **Step 2: Choosing an Origami Model**

Decide on an origami model that both the Guide and Folder will create together. A simple model, like a paper crane or a boat, is recommended for starters.

## **Step 3: Blindfolding the Folder**

The Folder should put on the blindfold to ensure they cannot see what they are folding.

Ensure that the Folder feels comfortable and safe with the blindfold on.

## **Step 4: Guiding the Fold**

The Guide will begin giving verbal instructions to the Folder on how to fold the origami.

Be as clear and descriptive as possible, using simple and concise language.

Encourage the Folder to ask questions if they are unsure about any steps.

## **Step 5: Folding Together**

As the Guide gives instructions, the Folder will follow along, attempting to fold the origami based solely on the verbal guidance.

Remember, the Folder cannot speak, so all communication must be one-sided from the Guide.

#### **Step 6: Completing the Origami**

Once the origami is completed (or if it needs adjustments), the blindfold can be removed.

Compare the origami creations of each pair to see how well the Guide's instructions were followed.

## **Step 7: Reflect and Discuss**

Discuss as a group the challenges faced during the game.

Reflect on the importance of clear and effective communication, especially when verbal cues are the only form of guidance.

#### **Tips for Guides:**

Be patient and encouraging.

Break down instructions into simple steps.

Use descriptive words and clear directions.

## **Tips for Folders:**

Trust your Guide and focus on listening carefully.

Don't be afraid to ask questions if you're unsure.

## **Closing Remarks:**

Thank everyone for participating and embracing the challenges of the Communication Origami Game.

#### **Guidance for Trainers**

As a trainer facilitating the Communication Origami Game, your role is crucial in ensuring a smooth and enriching experience for all participants. Here's a guide to help you navigate your responsibilities effectively:

**Familiarize Yourself with the Game:** Understand the rules, objectives, and flow of the Communication Origami Game thoroughly.

**Gather Materials:** Ensure all necessary materials are prepared and readily available for the activity. This includes origami paper, blindfolds, and a flat surface for folding.

**Set Up the Space:** Arrange the seating and workspace in a manner that encourages collaboration and easy communication between pairs.

## **During the Game:**

**Explain the Rules:** Begin by explaining the rules and objectives of the game clearly to all participants. Answer any questions and address any concerns to ensure everyone understands what is expected.

**Monitor Progress:** Circulate around the room, observing the pairs as they engage in the activity. Offer guidance and assistance as needed, ensuring that everyone feels supported throughout the process.

**Encourage Participation:** Foster a supportive and inclusive environment where participants feel comfortable expressing themselves, asking questions, and engaging with their partners.

**Provide Feedback:** After the activity, facilitate a group discussion to reflect on the experience. Encourage participants to share their thoughts, challenges, and insights.

#### **Key Points to Emphasize:**

**Effective Communication:** Highlight the importance of clear, concise, and supportive communication, especially when guiding someone through a task without visual cues.

**Teamwork:** Emphasize the value of collaboration, trust, and patience in achieving shared goals.

**Learning from Mistakes:** Encourage participants to view mistakes as opportunities for growth and learning, rather than failures.

#### **Closing:**

**Wrap Up:** Thank everyone for their participation, enthusiasm, and openness throughout the activity.

**Reinforce Key Takeaways:** Summarize the main learnings from the game, emphasizing the importance of effective communication and teamwork in both personal and professional settings.

**Encourage Continued Practice:** Encourage participants to apply the communication skills they've learned in their daily lives, fostering better relationships and understanding with others.

By taking an active role in guiding, supporting, and facilitating discussions, you'll help create a memorable and impactful learning experience for all participants. Enjoy the process, and remember to lead with empathy and patience.

#### 2. Stand Up for Fillers:

#### → Introduction:

This is a fun and educational activity that helps participants become aware of and reduce the use of filler words ( such as "um", "uh", "like", "you know", etc.) in their speech.

Materials Needed: Timer, list of filler words (optional)

- Purpose of the activity: to become more aware of filler words and practice speaking fluently.
  - Examples of filler words ("um," "uh," "like," "you know," etc.).

## → Preparation:

- Ask participants to stand up in a circle.
- If you have a list of specific filler words you want to focus on, share them with the group. Otherwise, they can be more general in their observations.

#### → Speaking Turn:

- Start the timer for a short duration (like 30 seconds to 1 minute).
- The first person starts speaking on any topic of their choice, aiming to speak fluently without using filler words.
- If they use a filler word, anyone in the circle can say "Stop!" and the speaker must sit down.

## → Next Speaker:

- The next person stands up and continues the speech from where the previous person left off.
  - The goal is to keep the speech going without using filler words.

## → Challenge Round (Optional):

- For a more advanced version, increase the challenge. If the speaker uses a filler word, they have to perform a quick, silly task before sitting down (like doing a dance move or making a funny sound).

#### → Discussion:

- After everyone has had a chance to speak, gather the group for a discussion:
  - What did you notice about your speech patterns?
  - Was it challenging to avoid filler words?
  - How did it feel to speak more fluently?

#### **Benefits:**

- Increases awareness of filler words in speech.

- Encourages participants to speak more confidently and fluently.
- Provides a fun and interactive way to practice public speaking skills.

Trainer Instructions for "Stand Up for Fillers"

Objective: To guide participants in becoming aware of and reducing filler words in their speech.

#### 1. Preparation:

- Prepare a timer for 30 seconds to 1 minute per speaking turn.
- Have a list of filler words handy for reference (e.g., "um," "uh," "like," "you know," etc.).
- Arrange the seating so participants can easily stand up and speak in a circle.

#### 2. Introduction:

- Welcome, everyone! Today, we're going to work on our speaking skills with a fun activity called "Stand Up for Fillers."
- Explain the purpose: to become more aware of filler words and practice speaking fluently.

#### 3. Explanation of Filler Words:

- Define filler words and provide examples.
- Emphasize that reducing filler words can make speech more clear, confident, and impactful.

#### 4. Instructions:

- Ask participants to stand up in a circle.
- Explain the rules: Each person will have a turn to speak on any topic without using filler words.
- If they use a filler word, anyone can say "Stop!" and they'll sit down.
- The next person continues the speech from where the previous one left off.

#### 5. Demonstration (Optional):

- Consider demonstrating the activity with a volunteer to illustrate how it works.

- Show how to seamlessly continue the speech without using filler words.

## 6. Facilitation Tips:

- As participants speak, listen for filler words and interruptions.
- Encourage active listening and supportive responses from the group.
- If a participant struggles, offer gentle guidance on how to proceed without using fillers.
- Keep the energy positive and light-hearted to create a comfortable environment.

## 7. Challenge Round (Optional):

- For an extra challenge, introduce the idea that if a participant uses a filler word, they may have to perform a quick, fun task before sitting down.

#### 8. Timing and Rotation:

- Start the timer for each participant's turn.
- Keep track of time and signal when it's time to switch speakers.
- Ensure each participant has a chance to speak without feeling rushed.

#### 9. Observation:

- Observe participants' speech patterns and note improvements or challenges.
- Be prepared to provide feedback and guidance during the discussion.

#### 10. Discussion:

- After the activity, gather the group for a reflective discussion:
- What did you notice about your speech patterns?
- Was it challenging to avoid filler words?
- How did it feel to speak fluently without them?
- What strategies helped you speak more confidently?
- How can you apply these lessons to your everyday communication?

#### 11. Wrap-up:

- Thank participants for their participation and openness to learning.
- Summarize key takeaways about reducing filler words and speaking more confidently.
- Encourage continued practice in everyday conversations.

\_

## Tips:

- Maintain an enthusiastic and encouraging demeanor throughout the activity.
- Be prepared to offer examples and guidance on how to speak fluently without filler words.
- Keep the activity engaging by incorporating humor and positive reinforcement.
- Use the discussion time to reinforce positive communication habits and provide practical tips for improvement.



Workshops

"Storytelling for Impact: Communicating Your Message"

## **Objective:**

This workshop is designed to equip participants with the storytelling techniques they need to create compelling narratives and engage their communities. Storytelling is a powerful tool for connecting with others, fostering empathy, and inspiring positive change. By conveying the essence of projects, initiatives, and social issues, compelling narratives can drive meaningful impact in community engagement and youth work.

#### **Workshop Activities:**

Through the Story Circle and Storyboard Creation activities, participants will learn how to distill

the essence of their personal narratives into clear and impactful messages that resonate with others.

By combining images, text, and symbols, they will craft a compelling narrative arc for their chosen

community project or initiative. Along the way, they'll gain insights into tailoring their messages

for specific audiences and fostering empathy for diverse perspectives and experiences.

**Feedback and Refinement:** 

By seeking feedback and making revisions, participants will improve their stories and become

more effective communicators over time. They'll learn how to use storytelling to promote

community projects and initiatives, humanize projects when engaging with stakeholders, and raise

awareness about social issues while inspiring action.

**Key Learning Points:** 

Participants will walk away from this workshop with practical skills to craft compelling narratives,

create engaging visuals, and connect with their communities on a deeper level. They'll understand

the elements of a compelling story, including character development, conflict, resolution, and

emotional resonance. They will also gain insight into how visual communication can enhance a

message and make it more memorable while understanding the value of iteration in storytelling.

In short, this workshop will inspire participants to become powerful storytellers, driving positive

change in their communities through empathy, connection, and impactful storytelling.

**Workshop Overview:** 

Duration: Approximately 2 hours

Audience: Participants involved in community engagement, youth work, or Erasmus+ projects

**Objectives:** 

- Understand the power of storytelling in community engagement.

- Equip participants with storytelling techniques to convey messages effectively.

50

- Create visual storyboards for community projects.

#### **Materials Needed:**

- Flip chart paper or poster boards
- Markers, colored pens, sticky notes
- Storytelling prompts (optional)
- Projector or screen for presentations (optional)

## Workshop Agenda:

## Introduction (10 minutes)

- Welcome participants and introduce yourself.
- Explain the objectives of the workshop.
- Icebreaker: Have participants briefly introduce themselves and share a memorable story from their lives (optional).

#### Why Storytelling Matters (15 minutes)

- Present a brief overview of the importance of storytelling in community engagement.
- Discuss how stories can create emotional connections, convey messages, and inspire action.

## Story Circle Activity (30 minutes)

- Divide participants into small groups (3-5 people per group).
- Each participant shares a personal story related to community engagement or a project they are passionate about.
- Encourage participants to focus on key messages and lessons learned.
- After each story, allow time for group reflection and discussion.

## **Storyboard Creation (45 minutes)**

- Provide each group with flip chart paper, markers, and sticky notes.
- Instruct groups to create a visual storyboard for a fictional or real community project.
- Include sections for project background, goals, activities, and impact.
- Encourage creativity and collaboration within the groups.

#### Presentation and Feedback (30 minutes)

- Each group presents their storyboard to the rest of the participants.
- Allow time for questions and feedback from the audience.
- Facilitate a discussion on the effectiveness of the storyboards and key storytelling elements.

## Reflection and Application (10 minutes)

- Lead a brief reflection session:
- Ask participants to share what they learned about storytelling.
- Discuss how they can apply these techniques to their own community projects or youth work.
- Provide resources or references for further learning (books, websites, etc.).

## Closing (10 minutes)

- Thank participants for their engagement and contributions.
- Encourage networking and continued discussion after the workshop.
- Collect any feedback or suggestions for future workshops.

#### **Facilitator Instructions:**

## Workshop overview:

Duration: Approximately 2 hours

Audience: This workshop is designed for participants involved in community engagement, youth work, or Erasmus+ projects.

## **Objectives:**

- 1. To understand the power of storytelling in community engagement.
- 2. To equip participants with storytelling techniques to convey messages effectively.
- 3. To create visual storyboards for community projects.

#### **Materials Needed:**

- 1. Flip chart paper or poster boards
- 2. Markers, colored pens, sticky notes
- 3. Storytelling prompts (optional)
- 4. Projector or screen for presentations (optional)

## Workshop Agenda:

## <u>Introduction (10 minutes)</u>

1. Welcome participants and introduce yourself.

- 2. Explain the objectives of the workshop.
- 3. Icebreaker: Have participants briefly introduce themselves and share a memorable story from their lives (optional).

## Why Storytelling Matters (15 minutes)

- 1. Present a brief overview of the importance of storytelling in community engagement.
- 2. Discuss how stories can create emotional connections, convey messages, and inspire action.

## Story Circle Activity (30 minutes)

- 1. Divide participants into small groups (3-5 people per group).
- 2. Each participant shares a personal story related to community engagement or a project they are passionate about.
- 3. Encourage participants to focus on key messages and lessons learned.
- 4. After each story, allow time for group reflection and discussion.

## Storyboard Creation (45 minutes)

- 1. Provide each group with flip chart paper, markers, and sticky notes.
- 2. Instruct groups to create a visual storyboard for a fictional or real community project.
- 3. Include sections for project background, goals, activities, and impact.
- 4. Encourage creativity and collaboration within the groups.

## Presentation and Feedback (30 minutes)

- 1. Each group presents their storyboard to the rest of the participants.
- 2. Allow time for questions and feedback from the audience.
- 3. Facilitate a discussion on the effectiveness of the storyboards and key storytelling elements.

## Reflection and Application (10 minutes)

- 1. Lead a brief reflection session:
- 2. Ask participants to share what they learned about storytelling.
- 3. Discuss how they can apply these techniques to their own community projects or youth work.
- 4. Provide resources or references for further learning (books, websites, etc.).

## Closing (10 minutes)

- 1. Thank participants for their engagement and contributions.
- 2. Encourage networking and continued discussion after the workshop.
- 3. Collect any feedback or suggestions for future workshops.

## "Conflict Resolution and Effective Dialogue"

#### **Objective:**

This workshop is designed to empower participants with the skills and tools needed to handle conflicts constructively and foster productive dialogues within their communities. By exploring hypothetical conflict scenarios, practicing active listening, engaging in structured dialogue circles, and brainstorming solutions, participants will gain a deeper understanding of conflict dynamics and acquire conflict resolution strategies.

#### **Key Learning Points:**

Through this workshop, participants will develop active listening skills, empathy, and perspective-taking abilities, as well as learn techniques for constructive communication during conflicts and problem-solving strategies. These skills will equip them to navigate conflicts more effectively and contribute to a more harmonious and engaged community.

**Application to Community Engagement:** 

The skills gained from this workshop can be applied beyond Erasmus+ projects and youth work

to any context where effective communication and conflict resolution are essential. By fostering

collaborative problem-solving, respectful communication, and a commitment to understanding

diverse perspectives, participants can drive positive change, achieve community goals, and create

a more cohesive and resilient community.

Join this workshop and take the first step towards becoming an effective conflict resolver and

community builder!

**Workshop Overview:** 

Duration: Approximately 2 hours

Audience: This workshop is intended for participants involved in community engagement, youth

work, or Erasmus+ projects.

**Objectives:** 

1. Understand the nature of conflicts in community settings.

2. Develop skills in active listening and empathy.

3. Practice effective dialogue techniques for conflict resolution.

**Materials Needed:** 

1. Scenario cards with conflict situations.

2. Chairs arranged in a circle for the dialogue session.

3. Flip chart paper and markers.

4. Sticky notes.

5. Timer or stopwatch.

56

## Workshop Agenda:

#### Introduction (10 minutes)

- Welcome participants and introduce yourself as the facilitator.
- Explain the objectives of the workshop and the importance of conflict resolution skills.
- Optional: Have participants share a brief experience where they successfully resolved a conflict.

#### Understanding Conflic)t (15 minutes

- Present a brief overview of the nature of conflicts in community settings.
- Discuss common causes of conflicts and their potential impact on projects and relationships.

## Conflict Scenarios (30 minutes)

- Divide participants into small groups or pairs.
- Distribute scenario cards with different conflict situations.
- Instruct participants to discuss the scenarios, identify the underlying issues, and brainstorm possible solutions.
- Encourage creative thinking and diverse perspectives.

#### Active Listening Practice (30 minutes)

- Pair participants and designate one as the speaker and the other as the listener.
- Set a timer for 5 minutes for each role.
- The speaker shares a personal story or perspective related to a conflict.
- The listener practices active listening techniques: paraphrasing, summarizing, and asking clarifying questions.
- After each round, allow time for reflection and switch roles.

## Dialogue Circle (40 minutes)

- Arrange chairs in a circle for the dialogue session.
- Establish ground rules for respectful communication (no interrupting, use "I" statements, etc.).
- Introduce a community issue or topic for discussion.
- Facilitate the dialogue, encouraging participants to share their perspectives, experiences, and proposed solutions.
- Use open-ended questions to guide the conversation and ensure everyone has a chance to speak.

#### Solution Brainstorming (20 minutes)

- After the dialogue, transition to a solution-focused brainstorming session.
- Provide flip chart paper and markers.
- Ask participants to generate ideas for resolving the community issue discussed.
- Encourage collaboration and building on each other's ideas.

#### Reflection and Application (10 minutes)

- Lead a brief reflection session:
- Ask participants to share insights gained from the workshop.
- Discuss how they can apply conflict resolution and dialogue techniques in their own projects or community work.

## Closing (10 minutes)

- Thank participants for their active participation.
- Highlight key takeaways from the workshop.
- Provide resources or references for further learning.

- Invite participants to stay connected and continue the conversation beyond the workshop.

#### **Facilitator Instructions:**

## **Workshop Overview:**

Duration: Approximately 2 hours

Audience: This workshop is designed for participants involved in community engagement, youth work, or Erasmus+ projects.

## **Objectives:**

The objectives of this workshop are to help participants:

- Understand the nature of conflicts in community settings.
- Develop skills in active listening and empathy.
- Practice effective dialogue techniques for conflict resolution.

#### **Materials Needed:**

- Scenario cards with conflict situations
- Chairs arranged in a circle for the dialogue session
- Flip chart paper and markers
- Sticky notes
- Timer or stopwatch

## Workshop Agenda:

## <u>Introduction (10 minutes)</u>

- Welcome participants and introduce yourself as the facilitator.
- Explain the objectives of the workshop and the importance of conflict resolution skills.
- Optional icebreaker: Have participants share a brief experience where they successfully resolved a conflict.

## <u>Understanding Conflict (15 minutes)</u>

- Present a brief overview of the nature of conflicts in community settings.
- Discuss common causes of conflicts and their potential impact on projects and relationships.

## Conflict Scenarios (30 minutes)

- Divide participants into small groups or pairs.
- Distribute scenario cards with different conflict situations.
- Instruct participants to discuss the scenarios, identify the underlying issues, and brainstorm possible solutions.
- Encourage creative thinking and diverse perspectives.

#### Active Listening Practice (30 minutes)

- Pair participants and designate one as the speaker and the other as the listener.
- Set a timer for 5 minutes for each role.
- The speaker shares a personal story or perspective related to a conflict.
- The listener practices active listening techniques: paraphrasing, summarizing, and asking clarifying questions.
- After each round, allow time for reflection and switch roles.

## Dialogue Circle (40 minutes)

- Arrange chairs in a circle for the dialogue session.
- Establish ground rules for respectful communication (no interrupting, use "I" statements, etc.).
- Introduce a community issue or topic for discussion.
- Facilitate the dialogue, encouraging participants to share their perspectives, experiences, and proposed solutions.
- Use open-ended questions to guide the conversation and ensure everyone has a chance to speak.

## Solution Brainstorming (20 minutes)

- After the dialogue, transition to a solution-focused brainstorming session.
- Provide flip chart paper and markers.
- Ask participants to generate ideas for resolving the community issue discussed.
- Encourage collaboration and building on each other's ideas.

## Reflection and Application (10 minutes)

- Lead a brief reflection session:
- Ask participants to share insights gained from the workshop.
- Discuss how they can apply conflict resolution and dialogue techniques in their own projects or community work.

#### Closing (10 minutes)

- Thank participants for their active participation.
- Highlight key takeaways from the workshop.
- Provide resources or references for further learning.
- Invite participants to stay connected and continue the conversation beyond the workshop.


























# **COMMUNITY ARTS**



#### Introduction

Understanding and fostering community ideals that go beyond established social and cultural norms is the goal of contemporary civil society. The call for the recognition of human community rises in opposition to the oversimplified view of community as a collection of individuals united by shared customs or passions. Within this framework, creative endeavors assume a pivotal role in fostering the growth of civil society by highlighting the significance of discourse, mutual experience, and the establishment of shared ideals.

A key principle of the process of building a civil society is the importance of lifelong learning, which is believed to include both the authentic experience and production of values in addition to the transfer of knowledge. Education should facilitate the full development of the personality, including both the emotional and areas of thinking. In addition to facilitating the learning of new abilities or information, artistic pursuits, particularly those undertaken within the context of community arts, also foster the growth of imagination and creative thinking, two critical components in the formation of social behavior.

Emphasizing non-instrumental qualities, the postulate of establishing values instead of advantages expresses—the essence of an autonomous civil society. The core of human life is found in experiences like love, friendship, and interaction with the arts or environment. Participating in community arts initiatives creates an environment where these values are not only promoted but actually experienced. Building shared ideals for many cultures, fighting relativism, and advancing humanity's universal principles is another essential component of community arts. In a globalized world, finding common ground becomes essential to building harmony and mutual understanding between many groups.

Community arts emphasize the importance of conversation, shared experiences, and coexperience, and are a tool to encourage the growth of civil society, which is founded on resources and creativity.

In this article, are some examples of how to implement activities:

Digital mural
Art graphics in the city space + Map for residents
Digitized Mosaic co-created by residents
Virtual AR sculpture in the city space
Virtual extension of the existing space



Digital mural

#### What is the event about?

Together with the local community, an ambitious project is being initiated to construct a digital mural. This project is about more than simply art; it's about strengthening community ties and reaffirming a common identity as citizens of the bustling town.

## What is the reason for it?

Driven by the ambition to provide locals with an innovative means of interacting with their environment by taking advantage of the widespread use of cell phones, the initiative aims to see individuals walking through the city and encountering opportunities to learn about its rich history and diverse population, in addition to standard urban leisure activities. As a modern art form, digital murals are especially appealing to younger audiences since they present a novel and fascinating viewpoint on the city's history.

## What is the expected result?

The main objective is to assist the locals in feeling more united through this effort. The aim is to encourage a sense of community ownership and cooperation over common spaces by organizing open days where people can come together, share ideas, and even contribute to creating the mural. By fostering this spirit of unity, the goal is to set the stage for greater community participation in upcoming projects and activities.

## What is its target group?

The citizens of the city are, of course, the main target audience for this initiative. The aim is to foster a lifelong commitment to civic involvement in young locals by actively involving them in the mural's production and developing in them a sense of pride and ownership over their city. Additionally, the initiative seeks to celebrate and elevate the abilities of creative community members by presenting the work of local artists.

## How should it be promoted?

Understanding the importance of utilizing various platforms to reach the target demographic for promotion, it is acknowledged that not all locals are active on social media, despite its significance in raising awareness. Therefore, the intention is to complement internet efforts with strategically placed physical posters throughout the city. Each poster will include a QR code directing viewers to a specific website for further information about the initiative and ways to engage. Furthermore, open days will be organized to offer city residents the opportunity to interact and exchange ideas in person.

#### What tools are needed?

To bring this idea to life, a few essential resources are required. Firstly, tutorials or workshops will be needed to provide participants with the necessary skills to create virtual murals. Additionally, materials for painting the mural on a selected wall are necessary, along with the inclusion of a QR code that connects to the digital version.

In summary, the advantages of this project—such as increased community involvement, innovation, and city promotion—are deemed to far surpass the required investments, even despite

these practical challenges. Ultimately, the digital mural will symbolize the togetherness of the community and provide a dynamic display of the lively spirit of the city.



AR Graphics in the Town Space with the Use of Map for Residents

## What is the event about?

The objective is to integrate augmented reality (AR) images into the town area to offer locals a novel and engaging opportunity to discover their surroundings. Print and electronic maps are provided to display the locations of specific graphics, ensuring accessibility for all users regardless of their preferred navigation method.

## What is the reason for it?

The primary objective of this project is to offer the town's citizens an exceptional and instructive experience, thereby enhancing their quality of life. Individuals will have the opportunity to explore creative applications of augmented reality technology and engage in alternative forms of enjoyment and interaction. Through active participation in this project, residents can foster stronger connections with the town and with each other.

## What is the expected result?

It is hoped that the local community will enthusiastically embrace this activity, leading to widespread engagement and enjoyment. The aspirations for this initiative extend beyond mere participation. In addition to directly benefiting from their involvement, residents will also contribute to the broader objectives of community enrichment and integration.

## What is its target group?

The target audience for this action is clear: the members of the community, specifically the residents of the city. Efforts are concentrated on ensuring that the advantages of the project directly benefit the people who live in the town.

#### How should it be promoted?

It is understood how important it is to contact residents through a variety of methods when it comes to promotion. Although social media will be the main channel for promotion, it is recognized that not all members of the intended audience will use these channels. To ensure that everyone in the city is aware of this opportunity, online efforts will be augmented with physical posters that are thoughtfully positioned throughout the city.

#### What tools are needed?

In order to realize this goal, a few essential resources are needed. Firstly, maps and images must be prepared, a task that can be completed with tablets or other mobile devices. Funding will also be required to print the graphics and post them throughout the local area. Despite these requirements, the activity's overall execution is quite simple and uses few resources relative to the potential advantages it could have for the community.

In summary, the activity - the AR graphics in the town space - would not only entertain residents but also educate them. It presents a great opportunity for them to actively participate in the town's life. Moreover, it would not be difficult to create and would not require a lot of resources.



Digitized Mosaic co-created by residents

## What is the event about?

The collaborative art project extends an invitation to all members of the society, aiming to promote a sense of community. The objective remains focused on producing a collaborative work of art where the unique contributions of each participant converge to create a unified whole. The initiative seeks to provide a platform for creative expression and foster a strong sense of belonging among community members through participation in the group artistic project. Each participant's distinct contributions are expected to play a significant role in shaping the final piece of art, fostering a sense of pride and ownership.

#### What is the reason for it?

The effort is motivated by the goal of fostering a strong sense of community togetherness and individual empowerment. The value of diversity and inclusivity in promoting deep ties among residents is understood. The aim in extending invitations to individuals from diverse backgrounds is to create connections that transcend social boundaries. Through collaborative art creation, the aspiration is to build a community strengthened by the skills and viewpoints of all its members and united by a common goal.

## What is the expected result?

The ultimate objective is to foster a vibrant neighborhood where locals are motivated to actively contribute to the development of their common space and feel appreciated, connected, and respected. It is believed that through collaborative art creation, individuals will develop closer relationships and gain a greater understanding of the wide range of experiences and viewpoints within the lively and diverse community. The aim is to cultivate a culture of empathy, compassion, and respect among locals through this collaborative creative project, laying the groundwork for a more diverse and peaceful community.

## What is its target group?

The program is designed to assist the citizens of the city, with a focus on including youth who might feel alienated from their surroundings. It is acknowledged that many young people may become absorbed in their own reality in today's fast-paced world, often isolating themselves from the world outside their immediate surroundings. Efforts are made to break down barriers and inspire meaningful connections with the community by providing them with the opportunity to participate in collaborative art production. Recognizing that young people are the city's future, it is crucial that they feel a sense of ownership and belonging in their neighborhood. The project aims to empower them to play an active role in shaping the city's cultural environment. The goal is to instill in them a sense of pride and accomplishment by inviting them to contribute their creativity and talents to the development of communal artwork, thereby fostering a stronger sense of investment in the well-being of their community.

#### How should it be promoted?

The commitment lies in utilizing a variety of media to promote the project with the aim of achieving the goal. This includes social media, ads, and community engagement initiatives. It is recognized that ensuring widespread involvement and engagement is crucial, necessitating the creation of excitement and increased awareness of the program. The objective is to reach as many

people as possible through these advertising techniques and extend invitations to individuals of all ages and backgrounds to join in this collaborative artistic endeavor.

#### What tools are needed?

The involvement and support of fellow community members are necessary to realize the vision. All inhabitants are invited to contribute their imagination and energy to this group project, regardless of age or origin. Every artistic endeavor, whether it involves painting, drawing, sculpture, or any other medium, is valued and will contribute to the creation of the final piece. Collaboratively, something genuinely unique can be produced that captures the essence and variety of the neighborhood.

In summary, the program aims to utilize the creative medium to foster a sense of cohesion, creativity, and unity within the community. The objectives include empowering individuals, promoting inclusivity, and strengthening social bonds among neighbors through group art-making. By coming together to create something meaningful and appealing, we can cultivate a deeper, more vibrant community for future generations.



Virtual AR sculpture in the city space.

#### What is the event about?

The project begins with a virtual sculpture, driven by anticipation of its potential as a captivating addition to the cityscape. The goal is to provide visitors with a unique and attractive experience that surpasses conventional metropolitan attractions. The introduction of this innovative concept will encourage visitors to the city to explore and stimulate curiosity.

## What is the reason for it?

The decision was made to create a virtual sculpture to offer something genuinely unique and push the boundaries of traditional art forms. While authentic sculptures are commonly found in urban environments, the idea of a virtual sculpture is a fresh and intriguing departure from the norm. This unconventional approach has the potential to attract viewers and stimulate broader discussions about the intersection of art and technology.

## What is the expected result?

At the core of the project is a commitment to enlightenment and education. The virtual sculpture serves as a visual spectacle and an educational instrument, allowing viewers to interact with the work and gain insight into the creative process behind its conception. The aspiration is that this immersive encounter will foster a deeper appreciation of art and initiate discussions about the impact of public art on our cultural environment.

## What is its target group?

The project's target audience includes residents and visitors who can benefit from engaging with the virtual sculpture. Tourists will be drawn to the sculpture because of its innovative appeal as a must-see attraction in the city. At the same time, residents will see it as a unique opportunity to engage with art in a novel and stimulating way.

#### How should it be promoted?

A number of channels will be used to promote the virtual sculpture, including social media and educational initiatives. Collaboration with nearby academic institutions aims to increase student awareness of the importance of public art and the artistic process involved in creating a work of art. In addition, a dedicated sculpture social media account will be created to share progress reports and highlight upcoming events and activations.

#### What tools are needed?

Achieving our goal requires a diverse team of talented individuals, including artists, programmers and creative thinkers. Collaboration in the planning, design and construction of our virtual sculpture will be paramount. Testers will also be involved in the creation of the piece to ensure a smooth and enjoyable experience for all.

In summary, the virtual sculpture represents a bold initiative to redefine the role of public art in our community. The goal is to create an immersive and thought-provoking experience that resonates with residents and visitors alike through a combination of technology and artistic expression. We are excited to take on this creative project and promote a deeper sense of community engagement with art and culture through collaboration, promotion, and education.



Virtual extension of the existing space

#### What is the event about?

With the use of innovative apps that combine virtual and real-world aspects, the aim is to inspire individuals to embark on group trips into previously unknown areas. Through the use of these apps, users may witness dynamic virtual transformations and motions brought to life on their screens, animating sculptures, buildings, and ordinary surroundings.

#### What is the reason for it?

The project is driven by a deep interest in understanding how the world is changing. Why engage in the process of producing virtual art? It's an exploration of the ever-changing environment of reality, which is progressively extending into virtual realms. The objective is to illustrate the wide

range of artistic expression made possible by the digital realm by presenting the creative opportunities provided by modern tools and technologies.

## What is the expected result?

The ultimate objective is to challenge widely held beliefs concerning the advancement of artificial intelligence (AI) and its impact on society. Instead of only considering AI from the perspective of dark futures, the aim is to highlight its potential as an inspiration for new creative horizons. Through educating people with the rapidly expanding field of virtual art, the aim is to stimulate optimism and curiosity, developing a shared understanding of the endless possibilities provided by technological progress.

#### What is its target group?

The audience reaches out to anyone interested in interacting with the common artistic vision, regardless of residency. By employing simple tools to make virtual attractions accessible, the aim is to create an inclusive experience that transcends geographic boundaries and backgrounds.

## How should it be promoted?

Collaboration will be established with regional cultural institutions to promote the project, utilizing their platforms and networks to spread awareness. Furthermore, to showcase the immersive experiences offered by the virtual art installations, both real-world metropolitan areas and virtual platforms will be utilized.

#### What tools are needed?

To bring the idea to life, an intuitive program will need to be created to blend virtual components into actual locations. Additionally, the approach will be tested and promoted by a committed group of individuals, ensuring its effective execution and broad acceptance.

In summary, the project encourages individuals to accept contemporary technology as a tool for group discovery and integration. By experiencing interesting aspects of urban surroundings, users may develop relationships, broaden perspectives, and be amazed at the combination of creativity and technology shaping the dynamic world.



## **Summarizing**

The article highlights community arts initiatives that use a variety of artistic mediums, including painting, sculpture, theater, music, and dance, to allow locals to shape their surroundings. These initiatives seek to build social ties and a feeling of environmental responsibility while expressing the identity, beliefs, and goals of the community. Digital mosaics, co-creation of digital murals, and the incorporation of augmented reality (AR) images into public places are a few examples of implementation techniques. With a focus on community involvement, each event seeks to improve the standard of living for locals by offering distinctive experiences and strengthening ties within the community. For instance, by including locals in the creative process and encouraging a sense of ownership over public spaces, the digital mural project aims to improve community relations.

In the same way, the goal of the AR graphics project is to provide locals with an engaging and instructive experience that will inspire people to discover their surroundings and interact with their communities in novel ways. Social media, physical posters, and community engagement events are some of the offline and online strategies used to promote these programs. The success of these projects depends on the participation of different kinds of community members, no matter their age or background.

## **Bibliography**

- Gajda, Janusz. Animacja Kulturalna Jako Problem Pedagogiczny. UMC-S Lublin, 1994.
- Godlewski, Grzegorz, and Et Al. *Animacja Kultury : Doświadczenie I Przyszłość*. Warszawa, Instytut Kultury Polskiej Uw [Uniwersytetu Warszawskiego, 2002.
- Grammarly. "Grammarly." *Grammarly.com*, 2009, app.grammarly.com/. Accessed 23 Apr. 2024.

Kultura Współczesna. 2009.

- Kurz, I. Lokalne: Animacja Kultury / Community Arts. Warszawa, IKP UW, 2008.
- Kwon, Miwon. *One Place after Another: Site-Specific Art and Locational Identity*.

  Cambridge (Mass.); London, The Mit Press, 2004.
- Microsoft. "Microsoft Copilot: Your Everyday AI Companion." *Copilot.microsoft.com*, 2024, copilot.microsoft.com/. Accessed 23 Apr. 2024.
- OpenAI. "ChatGPT." *Chat.openai.com*, OpenAI, 2024, chat.openai.com/. Accessed 23

  Apr. 2024.
- Place, Space and Identity Benches. 12 Oct. 2012, westmidlandsdance.com/2009/03/24/place-space-and-identity-benches/.
- Quillbot. "QuillBot | Free Paraphrasing Tool Best Article Rewriter." *Quillbot.com*, 2019, quillbot.com/. Accessed 23 Apr. 2024.

"Stoke Town and Spode Works Masterplan | URBED." *Urbed.coop*, www.urbed.coop/projects/stoke-town-and-spode-works-masterplan. Accessed 23 Apr. 2024.

Wojciech Kłosowski (ekonomista, and Mazowieckie Centrum Kultury i Sztuki. *Kierunek Kultura*. Warszawa, Mazowieckie Centrum Kultury i Sztuki, 2011.

This book is the collaborative work of a group of young people from Poland, Bulgaria, and Macedonia. It was created during the "Digital Landscape" Media Competence Training, held in Bulgaria from April 20th to 24th, 2024. The training was part of the "My Name is Youth" project, coordinated by the HERBATEKA Foundation. This book, a product of learning to use artificial intelligence applications, is not intended to be a scientific publication.

Partner organizations:

Herbateka Fundations, CathaARTzis 9, DOMINO CEM







Funded by the European Union